Origin of the monthly consultations received to the Local Tourist Office of Montblanc.
**** The numbers make reference to the consultations not to the number of people.*

CATALANS

MONTH	2019	2020	2021	2022	2023	2024	2025	2026	2027
JANUARY	225								
FEBRUARY	288								
MARCH									
APRIL									
MAY									
JUNE									
JULY									
AUGUST									
SEPTEMBER									
OCTOBER									
NOVEMBER									
DECEMBER									
TOTAL	513	0	0	0	0	0	0	0	0

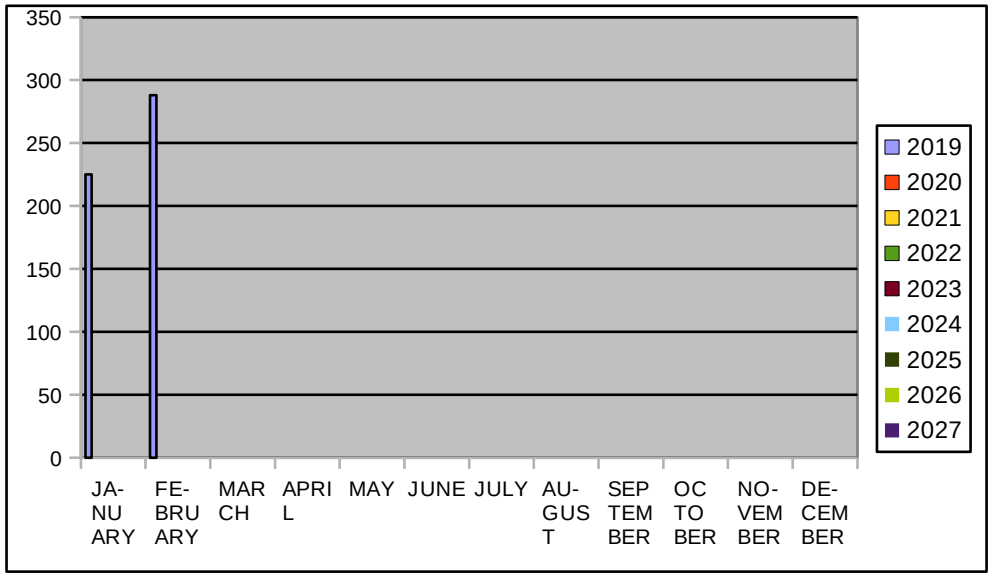

SPANISH

MONTH	2019	2020	2021	2022	2023	2024	2025	2026	2027
JANUARY	54								
FEBRUARY	50								
MARCH									
APRIL									
MAY									
JUNE									
JULY									
AUGUST									
SEPTEMBER									
OCTOBER									
NOVEMBER									
DECEMBER									
TOTAL	104	0	0	0	0	0	0	0	0

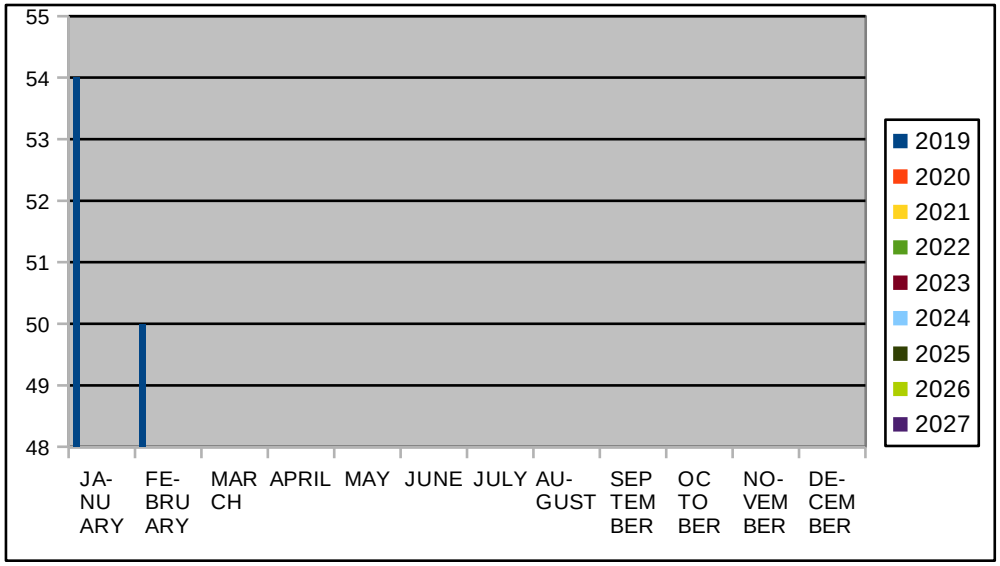

EUROPEANS

MONTH	2019	2020	2021	2022	2023	2024	2025	2026	2027
JANUARY	24								
FEBRUARY	21								
MARCH									
APRIL									
MAY									
JUNE									
JULY									
AUGUST									
SEPTEMBER									
OCTOBER									
NOVEMBER									
DECEMBER									
TOTAL	45	0	0	0	0	0	0	0	0

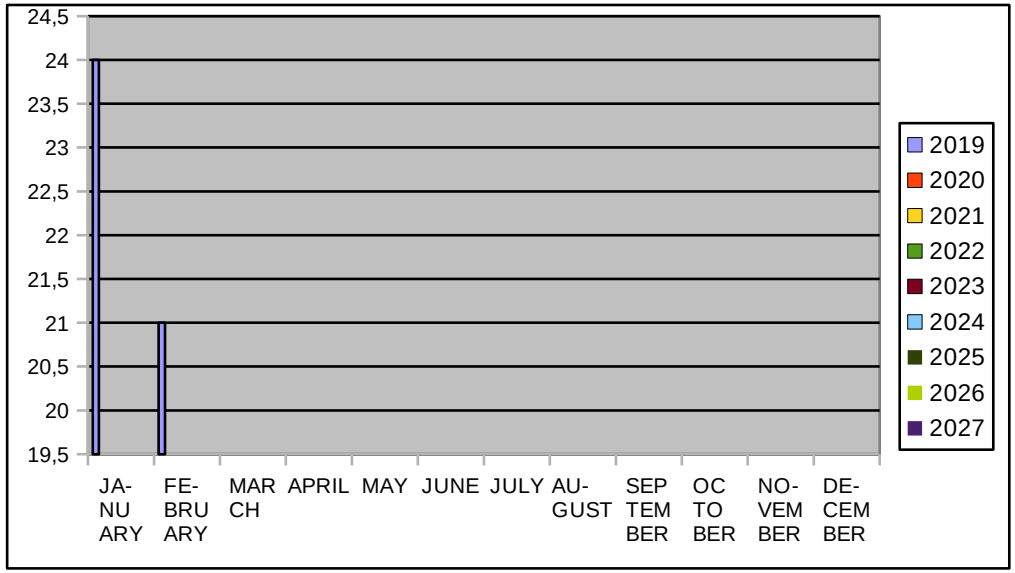

REST OF THE WORLD
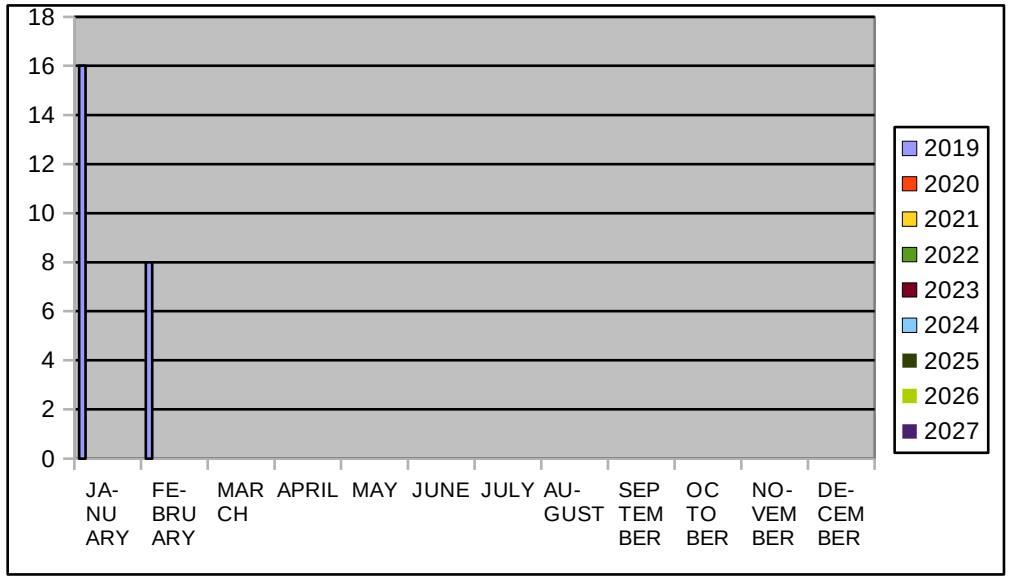
MONTH	2019	2020	2021	2022	2023	2024	2025	2026	2027
JANUARY	16								
FEBRUARY	8								
MARCH									
APRIL									
MAY									
JUNE									
JULY									
AUGUST									
SEPTEMBER									
OCTOBER									
NOVEMBER									
DECEMBER									
TOTAL	24	0	0	0	0	0	0	0	0